## **RANDWICK-BOTANY HARRIERS inc.**



## **30th ANNUAL REPORT AND FINANCIAL STATEMENT**

FOR THE YEAR ENDING 31st MARCH 2017

## SEASON 2016-2017

## **CLUB MOTTO**

"Non laurus cursus" [Not the laurel but the race]

http//www.rbharriers.com



#### RANDWICK - BOTANY HARRIERS inc.

Founded in 1959 by the amalgamation of Randwick-Kensington A.A.C. and the Botany Harriers [Est. 1907]. Merged with Randwick-Botany Women's A.A.C. in 1983 Incorporated as Randwick-Botany Harriers Inc, 1987



#### Affiliated with Athletics New South Wales

#### Life Members

R F Tuck	1915*	A A Henlsey	1953*	M Little	1995
J P Grinton	1918*	T S London	1953*	N Ellison	1996
R Coombes	1918*	D Dickings	1954*	M Rabbitt	1997
C G Weyman	1921*	J Howlin	1955*	P Sandstrom	1997
A S Baldick	1921*	C Devitt	1957*	Mrs A Saville	2000
J Siddins	1922*	W Dunn	1964*	H Stanley	2000
W F Siddins	1922*	G C Marshall	1965*	A Kajan	2010
J J Walshe	1922*	R E Cartwright	1971*	S Williams	2010
J Chegwyn	1924*	L H Irwin	1975	P Spehr	2010
R C Corish	1926*	A Southwood	1977*	Mrs J Saville	2010
W Cartwright	1928*	P Arthur	1978*	Mrs G McDarra	2010
H H Hayden	1935*	Miss T Bell	1978	P Piper	2010
G Hunt	1937*	Mrs D Smith	1980	B Butchart	2010
C D Spicer	1938*	Mrs J Norman	1982*	I Currota	2011
C D Patterson	1938*	G Ryan	1983	Mrs G Spehr	2011
H C Parker	1939*	RJ Crawford OAM	1984	K Green	2011
C D Hensley AM	1940*	K Morris	1993	J McGrath	2012
R Fazakerley	1946*	H Liu	1993*	J Dwyer	2012
A G Hayes	1946*	J Russell	1994	T Hyndes	2012
E F Magee	1947*	K Goldman	1994	G Griffin	2014
E J Winter	1948*	Mrs D Haar	1995*	Mrs B Kajan	2014
				J Hunt	2016

\*deceased

#### **Honorary Members**

\*A Lawrence, L Irwin, A Atkins, M Atkins, P Bell, T Endicott, R Wallace, R Saville, L Schaefer, B Burridge, R Newens, J Plummer.

J Roff

2016



Paul Feain

#### OFFICE BEARERS 2016/2017

<b>President</b> J Dawes	<b>Vice Presidents</b> A Kajan, P Feain, J Br	oberg
<b>Patrons</b> Cr B Notley-Smith M Daley MLA	<b>General Secretary</b> P O'Reilly	
<b>General Treasurer</b> N Lynch	<b>Registrar</b> G Griffin	Member Protection Officer D Evans
<b>Track Coordinator</b> A Kajan	<b>Winter Coordinator</b> A Kajan	Delegates to Athletics NSW J Dawes
Male Captain Jeremy Roff	Female Captain Tracy Robinson	<b>Purchasing &amp; Equipment</b> R Crawford, M Rabbitt
Auditor -	<b>Honorary Solicitor</b> T Olabinri	<b>Coaching Coordinator</b> A Kajan
<b>Publicity Committee</b> A Kajan	History & Statistics K Goldman, A Kajar	Medical Team M Kelly, Dr G Hazan G McDarra, M Feain
<b>Web Master</b> A Kajan	<b>Uniform Officer</b> R Santhiran	
Winter Race Registra N Ellison		
The Committee of Ma	nagement	
James Dawes	Guy Griffin	Julianne Broberg
Alija Kajan	Mark Carmody	Patrick O'Reilly

Committee of Management meetings are usually held on the 2<sup>nd</sup> Monday of each month and all members are welcome to attend as observers.

Neil Lynch



## PRESIDENT'S REPORT



Another proud year for the Club saw nine of our members either compete internationally or qualify to do so, two members were National Champions, two other members received Athletics NSW (ANSW) awards, three Club records were broken - which is a good effort considering we have been around for over 100 years, we dominated the Open category in ANSW cross country and six of our members were State Champions.

Off the track, we found four new ways to promote the Club to the public, hosted a successful ANSW event and preserved Club history dating back to 1907.

#### Achievements in International Competition

- Selma Kajan competed in the 800m in Rio at her first Olympic Games. Her qualification was made all the more remarkable as she did so with only two weeks before the cut-off and she subsequently received our coveted Outstanding Achievement Award. Although Selma was ill during the Games and didn't run at her best, we are certain this won't be her last Olympics.
- Of the 24 Australians who qualified for the World Cross Country Championships this year, one-sixth of them hailed from our Club! Lexie Gilmour competed (80<sup>th</sup>) in the Open Women's event and Zac Facioni (65<sup>th</sup>) and Georgia Evans (67<sup>th</sup>) both competed in the Juniors. Emily Hopper also qualified but unfortunately suffered an injury leading up to the Championships. Thank you to the Doncaster Hotel for providing a nice venue to recognise these athletes at our farewell function for the Championships.
- Molly Blakey and Amy Harding-Delooze competed in the World Junior Championships, Molly in the 400m (7th/Heat 5) and Amy in the 1500m (11th/Heat 2).
- In the World Masters Championships, Anna Fitzgerald and Gary Howard both earned medals. Anna won gold in the W35 5k and 10k events, and Gary earned silver in the M40 800m.

Special mentions regarding Olympic qualification must go to Steve Solomon and Jeff Hunt. In the 400m, Steve missed out by just 0.04 of a second. Jeff ran a marathon qualification time of 2hrs:16mins but sadly was not in the first three selected for the Games.



### Achievements in National Competition

Our three National Champions were Steve Solomon in the Open 400m, Lora Storey in the Open 800m and Zac Facioni in the U18 Cross Country Championships.

### **Club Records**

- Morgan McDonald broke the Club's 5k Senior record with 13:29.79 at an American College meet. It should also be noted that he ran 7:51.19 over there in a 3k event. This would also be a Club Senior record if he hadn't been running indoors!
- Kate Spencer's 5000m 15:28.47 was close to an Olympic Qualifier and bettered our existing Club Senior record.
- Katelyn Simpson broke the Senior 1500m record in running 4:11.82.

#### Achievements in State Competition

Our domination of the State Cross Country events had to be seen to be believed. Thanks to Harry Summers and Kate Spencer, we won gold in the open men and women at both the Short Course and Long Course Championships.

In addition, at the Short Course our Open Women finished 4 out of the top 5 - Lexy Gilmour finished second, Lauren McKillop third in a huge comeback and Audrey a close finishing fifth.

We finished in high standings at the sharp end of the Winter Premiership, with our Open Men finishing 2<sup>nd</sup>, our Open Women in 3<sup>rd</sup> and our U/20 Women placing 2<sup>nd</sup>.

On the track, we had another four State Champions. Matt Hudson won the Open 5k and we had three 800m Champions: Lora Storey Opens – Lora's effort was no mean feat given that she had recently stepped up from the 400m hurdles; Amy Harding-Delooze in the U20's and Bailey Hubler in the U14's.

On a final note regarding state competition, our Open Men's team extended our streak of winning the State Road Relays for the 11th consecutive year and I can see no reason why this won't continue next year.

### **ANSW** Awards

Kate Spencer was named Female Cross Country Athlete of the Year and Amy Harding-Delooze was named Junior Female Middle Distance Athlete of the Year.



### City to Surf

Harry Summers had been trying to win this prestigious race for many years, and finally did so in emphatic fashion. I have been watching this race for many years and I can't recall anyone destroying the field up the first climb and going on to win. A nice aside to this victory was Harry thanking his Coach by giving him the wrist-watch awarded for first prize.

#### **ANSW Event at ES Marks**

The Club provided 14 volunteers to help ANSW host an interclub meet at our local field, ES Marks. This was nearly three times as many volunteers as we provided at the previous such event. Not only was there a notable improvement in the camaraderie of those volunteering, it earned the Club over \$700 after sharing the proceeds of the event with ANSW. In future, the Club plans to host one ANSW event annually.

#### **Club Promotion**

The Committee agreed this year to replace our existing marquee with one double the size. We predict that a larger marquee will attract more members, and we have incorporated our website address and social network accounts in the marquee's design in order to better engage with the public. The company which designed the marquee, Betta Marquees, also digitised the club logo which we can now use to improve the graphics on our uniforms and merchandise.

This year, we received a number of glowing testimonials that are now located on our website. We plan to also conduct some oral history interviews of our Life Members to supplement these testimonials to further promote the Club. We recently learned that many of our members are users of Instagram and have now opened an account with this network.

#### **Club History**

A transcript of the Club's original minute book, dating 1907-1909, was transcribed in its entirety for our website. Members can now look back in time, discover our origins and re-live the workings of our first ever Committee.

To conclude, I would like to thank you all for bringing me such joy every week that I'm out there training and competing. We have all signed up for a tough sport. However, I can assure you that the positivity in seeing you all smile despite the hard work and all the fine people I've met in this Club far outweighs the pain!

Yours gratefully,



Jim Dawes

## SECRETARY'S REPORT



Another successful season for RBH athletes, in competition home and abroad.

Paul Feain has decided to finish up on the Committee. Paul's broad experience, commitment to running and health, and constant striving to improve and seek out new opportunities for RBH will be sorely missed. We wish you well Paul, and sincerely thank you for your great service and commitment over many years.

We welcomed Jeremy Roff vacancy into the vacant Vice Presidential position. Jeremy's athletic and coaching experience, and deep commitment to RBH, have been great and welcome additions to the Committee in the past 12 months.

Out Treasurer, Neil Lynch, has relocated to New Zealand as a great career opportunity lured him across the ditch. Many thanks and much gratitude to Neil for his conscientious and prudential oversight of all things financial. Neil will, across the coming months, hand over the Treasurer's reigns to fellow banker Julianne Broberg.

The Committee has been active on a number of fronts this past year. These include:

+ Exploring further social media platforms for the Club, for both informational and promotional purposes

+ Seeking additional coaches, and professional development opportunities for our coaches and officials

+ Furthering and capturing the history of RBH, especially through photograph and narrative sourced from older or ex RBH members.

I would also like to thank the Doncaster Hotel for the use of their meeting room!

Pat O'Reilly



## REGISTRAR'S REPORT



Following some wholesale changes by ANSW we have a huge increase in reported registration numbers for this year. ANSW have associated a large number of Little Athletes with our club. We now have 135 Dual LAANSW athletes. We may never see any of these athletes & they may never run with the senior club but obviously we hope as they continue in athletics that they stay with the club.

Athletics NSW has continued to franchise more clubs from schools and colleges. Unfortunately some of these clubs have been able to entice some talented athletes away from RBH. We hope that these athletes will remember the support that they received at our club and may return in the future.

ANSW have now been able to offer very tangible benefits in their new Run NSW Membership which is the equivalent of the old Winter memberships. While including eligibility to enter all 'traditional' Athletics NSW and Athletics Australia over the winter season this now offers free entry into 12 RunNSW events and a free RunNSW/Greater Running Shirt for competitors in the Sydney10. This has given us a larger Winter numbers than we have had in earlier years.

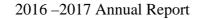
	2017	2016	2015	2014
Senior	44	48*	66*	49
Winter only / Run NSW	16	20	15	13
Juniors to U20	31	24	38	41
Dual LAANSW	135	15	25	20
total	227	115	146	145

The female to male athlete ratio continues to increase. This year we have higher 105 females to 122 males (2016 we had 44 females and 63 males). Aided by our coaches who have been actively seeking out talented athletes we have increased our numbers of club sponsored athletes over the last few years. We now sponsor 23 athletes. This has been reflected in great competitive results across a range of age groups.

In terms of demographics the homes of our athletes has changed a little. These are our most popular source suburbs.

Randwick	30 athletes
Bondi	20 athletes
Maroubra	18 athletes
Vaucluse	12 athletes
Paddington	11 athletes
Little Bay	11 athletes
Coogee	10 athletes

Guy Griffin





### TREASURER'S REPORT As at 31 March 2017



Following loss of **\$2,215** in the year to 31 March 2016, the Club returned another loss in **FY2017 of \$3,953**, reducing our net assets to \$45,578.

Our largest cost this year was Club funded registration fees for athletes meeting performance criteria set by the committee. As a result the Club paid \$3,210 of registration fees on behalf of its high performing athletes.

On the revenue side, we were pleased the Doncaster Hotel continued to offer a \$1000 financial sponsorship. The club held all club functions and all committee meetings at the Doncaster Hotel. We hope this relationship continues. Further, the Club successfully hosted and provided volunteers to Round 4 of the Treloar Shield at ES Marks. The profits from the day were split 50:50 between RBH and ASNW. Our share was \$758.

The Club continues to generate enough revenue to cover the cost of ANSW affiliation fees and team entries at all State Relay competitions.

Please find more detail in the following pages.

Neil Lynch Treasurer

Career opportunities take me across the ditch to New Zealand. As such I anticipate this will be my last Treasurer's Report.

It has been a pleasure to serve this famous club the last four years, to have club mates become mates, to be part of a great committee who are totally selfless and only want the best for RBH. I leave with confidence the club will continue to achieve its mission; **"To provide a pathway to excellence in all disciplines officiated by Athletics NSW** 



#### RANDWICK BOTANY HARRIERS Inc. STATEMENT OF FINANCIAL POSITION As at 31 March 2017

<b>Current Assets</b> Cash at Bank Uniforms <b>TOTAL</b>	\$ \$ <b>\$</b>	<b>31/03/2017</b> 889.60 7,019.00 <b>7,908.60</b>
Non Current Assets Investments^ Equipment TOTAL	\$ \$ <b>\$</b>	35,549.66 2,120.00 <b>37,669.66</b>
Net Assets	\$	45,578.26
Accumulated Funds Retained Surplus start of year Surplus/Loss arising TOTAL Members' Equity end of year	\$ \$	49,531.26 <mark>-\$3,953.00</mark> 45,578.26

^Investments refers to an ING savings account



#### RANDWICK BOTANY HARRIERS Inc. STATEMENT OF FINANCIAL PERFORMANCE For the year ended 31 March 2017

REVENUE Registration + Club Fees Club Runs Fun Run Assistance Committee Sponsorser Athletes Doncaster Hotel Sponserhip ES Marks Event Profit Share Uniform Sales	\$ \$ \$ \$ \$ \$ \$	930.86 33.50 500.00 300.00 1,000.00 782.50 1,030.00 861.17
TOTAL		\$5,438.03
EXPENDITURE Sundries Registration Fees ANSW Affiliation Fees Plaques, Trophies & Awards Coaching Fees (Level 1) Sporting Injuries Insurance State Relay's Entry Mutch Park hire fee Athletes Assistance Equipment (Tent)	\$ \$ \$ \$ \$ \$ \$ \$ \$ \$ \$ \$ \$ \$ \$ \$	173.64 3,210.00 1,073.71 308.00 229.68 165.00 648.00 372.00 2,400.00 2,120.00
TOTAL	:	\$10,700.03
Preliminary LOSS for the year		-\$5,262.00
add back purchse vlaue of equipment (tent)* less depreciation on equipment (tent) Write off on Uniforms	\$ \$ -\$	2,120.00 - 811.00
Final LOSS for the year		-\$3,953.00
*one off item		



#### RANDWICK BOTANY HARRIERS Inc. BALANCE SHEET As at 31 March 2017

Assets	
Cash at Bank	\$889.60
Uniforms	\$7,019.00
Investments	\$35,549.66
Equipment	\$2,120.00
TOTAL	<u>\$45,578.26</u>
Liabilities	\$0.00
Excess of Assets over Liabilities	<u>\$45,578.26</u>



#### RANDWICK BOTANY HARRIERS Inc. GENERAL TREASURER'S ACCOUNT STATEMENT OF RECEIPTS and PAYMENTS For the year ended 31 March 2017

Receipts		Payments	
Balance @ 31 March 2016	\$ 2,012.67	Sundries	\$ 173.64
		Registration Fees	\$ 3,210.00
Registration + Club Fees	\$ 930.86	ANSW Affiliation Fees	\$ 1,073.71
Club Runs	\$ 33.50	Plaques, Trophies & Awards	\$ 308.00
Fun Run Assistance	\$ 500.00	Coaching Fees (Level 1)	\$ 229.68
Committee Sponsorser Athletes	\$ 300.00	Sporting Injuries Insurance	\$ 165.00
Doncaster Hotel Sponserhip	\$ 1,000.00	State Relay's Entry	\$ 648.00
ES Marks Event Profit Share	\$ 782.50	Mutch Park hire fee	\$ 372.00
Uniform Sales	\$ 1,030.00	Athletes Assistance	\$ 2,400.00
		Equipment (Tent)	\$ 2,120.00
Interest received on transaction account	\$ 0.10		
Deposits from ING Savings account	\$ 5,000.00	Balance Current (Cash at Bank)	\$ 889.60
TOTAL	\$ 11,589.63		\$ 11,589.63

#### RANDWICK BOTANY HARRIERS Inc. GENERAL TREASURER'S ACCOUNT APPENDIX 1 – Proposed Deprecation Schedule for Club Tent For the year ended 31 March 2017

	ltem	Tent
	Date Purchased	27/02/2017
	Purchase Price	\$2,120.00
	Effective Life(years)	5
	Rate of Deprication	20%
Remaining Value	Year 0	\$2,120.00
FY2018	Year 1	\$1,696.00
FY2019	Year 2	\$1,272.00
FY2020	Year 3	\$ 848.00
FY2021	Year 4	\$ 424.00
FY2022	Year 5	\$-



#### TRACK AND FIELD REPORT



2016/17 season was very exciting to follow. Obviously, being the Olympic year there was a lot happening.

Several of our top athletes had an Olympic team spot in their sights and rightly so.

The first one to achieve an Olympic qualifying standard was Jeff Hunt with his 2:16:09 marathon that he ran in Hamburg on 17<sup>th</sup> April. Unfortunately for him, there were other 3 athletes who ran faster times and Jeff missed out

on his second Olympics.

Steven Solomon, who made London Olympics 400m final in 2012, was nearly a certain bet to make an Olympic team. At the beginning of June he clocked 45.44 in Townsville which was only 0.04 sec off the qualifier. We were absolutely certain that he would run faster in Europe but somehow it didn't happen. He had another five sub 46 sec races but simply luck wasn't on his side; at few of these meetings the weather conditions were atrocious.

We had two RBH girls chasing 800m qualifier which stood at 2:01.50. Selma Kajan was pretty dominant during domestic season winning races in Hobart, Brisbane and Perth before coming 2<sup>nd</sup> in very tactical National Championships. Also Lora Storey, who made the switch from 400m hurdles, was improving rapidly and with her 2:02.68 time during domestic season had realistic chance to reach qualifying standard. Both girls went to US for some altitude training before continuing racing. Lora ran fantastic PB in Palo Alto (USA) on 1<sup>st</sup> May clocking 2:01.67 just 0.17 shy of the Olympic standard. Interestingly enough, Selma ran exactly same time in Montreuil (France) on 7<sup>th</sup> June.

After that Lora had a string of 2:02.xx races but the elusive qualifier just wasn't coming. Selma was running even slower with few races at 2:06-2:07 level, the reason was virus that she couldn't shake off for few weeks. The time was running out for both girls.

Finally on 30<sup>th</sup> June at race in Barcelona, Selma clocked 2:01.27 in pretty messy race, thus securing spot in the Olympic team. Unfortunately, three days before her race in Rio, she got sick again and wasn't able to perform at her best. She ran 2:05.20 and was eliminated in the first round.

Another quality athlete in pursuit of Olympic qualifier was Kate Spencer who was agonisingly close to 5000m standard (missing it only for 4.47 sec) with her tremendous race in Portland (USA) on 12<sup>th</sup> June. Her time of 15:28.47 was new club record.

Molly Blakey and Amy Harding-Delooze competed in the World Junior Championships, Molly in the 400m (7th/Heat 5 with time 55.49) and Amy in the 1500m (11th/Heat 2 with time 4:25.38). Both girls had less than ideal preparation leading to this big competition because of injuries.



At the World Cross Country Championships in Kampala (Uganda) this year, we had three athletes from our club representing Australia. Lexie Gilmour competed in Open Women (80<sup>th</sup>) event and Zac Facioni (65<sup>th</sup>) and Georgia Evans (67<sup>th</sup>) both competed in the juniors division. Emily Hopper also qualified but unfortunately had to miss due to injury.

In the World Masters Championships, Anna Fitzgerald won gold in the W35 5k and 10k events while Gary Howard won silver in the M40 800m.

At Australian Open Track and Field Championships in Sydney we end up with 2 gold medals: Steven Solomon in 400m (his 5<sup>th</sup> title) and Lora Storey in 800m. Also worth mentioning was 7<sup>th</sup> place for Edward Vining in 1500m and 8<sup>th</sup> place for Abigail Regan in 800m.

In the winter season our club came 9<sup>th</sup> for the Winter Club Trophy. In the Winter Premiership our Open Men team came 2<sup>nd</sup> behind Sydney University. U20 girls were also 2<sup>nd</sup>. Open Women's team was 3<sup>rd</sup>, same like last season.

Few of the highlights of winter season include 11<sup>th</sup> consecutive win for our Open Men team at State Road Relays, Open Men team victories at Novice and State Long cross country championships.

Many thanks to our club coaches especially Ken Green and Gary Howard who helped to put together our relay teams.

Alija Kajan



	103 420 84 408		
246 60	T		57 307 317
133 34		+	89 454 324
30         30         134           16         166         51         217	Τ	282	67 24 91 282
40	Π	282	29 112
92 24 222 64	T	219	120 34 154 181 0 3 3 219
45 14	36 14	113	25 121
50 27		141	
60 24	Π	137	18 19 37 137
35 7	28 11	<del>00</del>	
20 22		154	18 11 29 154
11		2	0 5 5 7
11	10 3	25	0 6 6 25
9 5 S		46	0 3 3 46
3 3 3		21	0 8 8 21
58 6 6		41	0 6 6 41
6	20 7.	52	0 5 5 52
25 6	4 21	25	0 1 1 25
20 5	4 1	13	0 4 4 13
14 10	9 2	16	0 12 12 16
4 4	0	0	0 4 4 0
1 1	4 5	1	0 3 3 1
2 2	4 4	0	0 0
		0	0 7 7 0
2	T	•	1 1
	Ī	0	0 4 4 0
0	0	•	
1 2 2	1	•	0 0
1 1	1 1	0	0 1 1 0
3 3			0
1 0	1	0	0 0
0 2 2			0
0 1 1			0
0 1 1	0	0	0 1 1 0
0 2 2			0
0 0			0
0	0	0	0 2 2 0
0 0	0	0	0 1 1 0
0 1 1	0	0	0 1 1 0
0			0
1			0
-			c
-			5
			0
0			0
0 1 1	T		0
478		806	447 806



## 2016 Winter Premiership

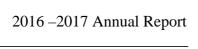
				Premiership	
	Novice + Sydney:10 + X Half marathon (	-		mps + Road Relays + S nly) + Marathon (ope	
	Girls U12	Points		Boys U12	Points
1	SGD A	115	1	SUT A	95
2	SSR A	103	2	SSR A	79
3	SSR B	68	3	SGD A	53
4	SUT A	53	4	KEJ A	45
5	KEJ A	42	5	ASW A	20
6	MHA A	18	6	NOW A	17
7	SUT B	15	7	BAN A	14
8	SGD B	14			
9	BLM A	13			
	SSR C	12			
	NOW A	11			
12	BAN A	10			
	Girls U14	Points		Boys U14	Points
	SSR A	136	1	SSR A	121
2	SGD A	101	2	TGS A	75
3	SSR B	57	3	ASW A	43
4	ASW A	68	4	KEJ A	57
5	RYD A	32	5	NOW A	32
6	KEJ A	31	6	KEJ B	30
7	SGD B	27	7	SUT A	37
8	MHA A	25	8	GLE A	15
9	MIN A	20	9	NOW B	14
10	RBH A	17	10	RYD A	14
11	MIN B	14	11	SSR B	12
12	ASW B	10	12	SGD A	11
13	ILL A	9			
14	SSR C	8			
	BAN A	7			
16	KEJ B	6			
	Girls U16	Points		Boys U16	Points
1	SSR A	119	1	SSR A	123
2	ASW A	86	2	KEJ A	100
3	SUT A	81	3	SSR B	68
4					
	KEJ A	63	4	SUT A	37
5	KEJ A NOW A	63 47	4 5	SUT A NOW A	37 28
5		47 25	5	NOW A MIN A	
5	NOW A	47	5 6 7	NOW A	28
5	NOW A MHA A UTN A SUT B	47 25 16 15	5	NOW A MIN A ASW A BAN A	28 25 18 18
5 6 7 8 9	NOW A MHA A UTN A SUT B KEJ B	47 25 16 15 13	5 6 7	NOW A MIN A ASW A BAN A WES A	28 25 18 18 16
5 6 7 8 9	NOW A MHA A UTN A SUT B KEJ B NOW B	47 25 16 15 13 12	5 6 7 7	NOW A MIN A ASW A BAN A WES A KEJ B	28 25 18 18 16 14
5 6 7 8 9	NOW A MHA A UTN A SUT B KEJ B	47 25 16 15 13	5 6 7 9 10 11	NOW A MIN A ASW A BAN A WES A KEJ B SGD A	28 25 18 18 16 14 13
5 6 7 8 9 10	NOW A MHA A UTN A SUT B KEJ B NOW B	47 25 16 15 13 12	5 6 7 7 9 10	NOW A MIN A ASW A BAN A WES A KEJ B	28 25 18 18 16 14



	Girls U18	Points		Boys U18	
1	KEJ A	100	1	SSR A	123
2	RYD A	43	2	KEJ A	123
2	ASW A	35	3	BLM A	45
4	SUT A	20	4	BAN A	37
5	HIL A	18	5	SGD A	18
6	UTN A	17	6	HIL A	17
7	NOW A	16	•		17
8	SSR A	10	-		
9	SGD A	13			
_	RBH A	12			
10	Girls U20	Points		Boys U20	Points
1	SYU A	50	1	SSR A	108
2	RBH A	25	2	BAN A	57
3	MINA	25	3	SGD A	55
4	KEJ A	20	4	RBH A	38
5	SUT A	18	4	KEJ A	38
6	ASW A	17	6	SUTA	17
7	SYP A	16	7	HILA	16
F			8	ASW A	15
	Women's Open	Points		Men's Open	Points
1	SYU A	143	1	SYU A	130
2	AEA A	138	2	RBH A	123
3	RBH A	87	3	AEA A	123
4	SSR A	55	4	BAN A	87
5	SYU B	55	5	UTN A	83
6	BAN A	44	6	SUT A	69
6	UTN A	34	7	SSR A	62
6	AEA B	34	8	SYU B	47
9	HILA	32	9	RBH B	34
10		27	9	HILA	34
11		24	11	SGD A	30
12		20	11	BAN B	30
13		18	13	NOW A	29
14		16	14	UTN B	27
15		15	15	MIN A	22
16	MIN A	14	16	KEJ A	20
16	SUT A	14	16	UTN C	20
18		11	18	SYU C	19
19	SYU D	10	19	MHA A	18
20	ASW A	9	19	SUT B	18
21	MIN B	7	21	SSR B	17
22	GIR A	6	22	NOW B	16
22	ILL A	6	23	ILL A	15
24	SGD A	5	24	ASW A	11
			24	MIN B	11
			26	AEA B	9
			27	BAN C	8
			28	BAN D	6
			28	GIR A	6
			30	SYP A	5
			31	SYU D	3
			32	SYU E	2
			33	IBS A	1



	Women's 35-44	Points		Men's 35-44	Points
1	BAN A	141	1	BAN A	157
2	AEA A	88	2	SUT A	145
3	NOW A	42	3	BAN B	93
4	SGD A	25	4	SSR A	65
4	SSR A	25	5	ASW A	57
6	MINA	20	6	HILA	50
6	SUT A	20	7	AEA A	47
8	HILA	16	8	RBH A	39
_			9	GIRA	22
			10	KEJ A	18
			11	SUT B	17
				SSR B	14
				NOW A	12
				ILL A	10
				BAN C	8
	Women's 45-54	Points		Men's 45-54	Points
1	BAN A	83	1	BAN A	128
2	HILA	75	2	HILA	113
3	NOW A	25	3	KEJ A	62
4	AEA A	20	4	SGD A	58
5	BAN B	17	5	RBH A	50
			6	NOW A	35
			7	UTN A	32
			8	SUT A	30
			9	SSR A	27
			10	GIR A	23
			11	SGD A	20
			12	BAN B	18
			13	ASW A	14
			14	MIN A	13
			14	SGD B	13
				ILL A	12
			17	NOW B	9
				SGD C	8
			19	BAN C	6
	Women's 55-64	Points		Men's 55-64	Points
1	BAN A	138	1	HIL A	150
2	SSR A	50	2	BAN A	138
3	HIL A	40	3	BAN B	114
4	NOW A	20	4	BAN C	61
5	UTN A	17	5	HIL B	55
			6	SUT A	51
			7	NOW A	40
			8	SSR A	35
			9	UTN A	31
				SGD A	17
				UTN B	15
				SGD B	13
			13	MIN A	12





RELOAR	2016 Treloar Shield Trophy																
	Ov	erall		Round 1			Round 2			Round 3		Round 4 Round 5					
Club	Rank	Points	TS Points	Participation	Total	TS Points	Participation	Total	TS Points	Participation	Total	TS Points	Participation	Total	TS Points	Participation	Total
Asics Wests	1st	12715	2402	43	2445	2506	50	2556	3274	77	3351	2301	28	2329	1999	35	2034
UTS Norths	2nd	12137.5	1805	40	1845	2966.5	71	3037.5	3671	88	3759	1611	34	1645	1810	41	1851
Sydney University	3rd	5086	454	8	462	505	12	517	2006	41	2047	1184	20	1204	839	17	856
Sydney Pacific	4th	4419.5	434	8	442	1335.5	37	1372.5	1619	42	1661	203	11	214	720	10	730
Campbelltown	5th	4333.5	1957.5	52	2009.5	785	31	816	1008	39	1047	43	2	45	407	9	416
Cherrybrook	6th	3762	1088	20	1108	724	20	744	1295	28	1323	24	1	25	553	9	562
St George	7th	3473.5	1076.5	20	1096.5	533	17	550	776	26	802	759	14	773	248	4	252
Hills	8th	3450	515	16	531	775	16	791	1529	50	1579	117	5	122	415	12	427
Trinity Athletics	9th	3307	128	3	131	610	26	636	1479	70	1549	668	20	688	295	8	303
Illawong	10th	3183	630	14	644	614	21	635	908	33	941	329	8	337	616	10	626
Bankstown	11th	3032	775	20	795	544	14	558	692	21	713	184	8	192	758	16	774
Westfields	12th	2276	551	19	570	606	14	622	425	25	450	198	6	204	421	9	430
Athletics East	13th	2097	220	8	228	188	2	190	575	25	600	754	17	771	296	12	308
Sutherland	14th	1987	455	11	466	494	15	509	480	27	507	210	5	215	280	10	290
Randwick Botany Harriers	15th	1890	204	4	208	135	4	139	719	27	746	386	11	397	390	10	400
Mingara	16th	1856	545	8	553	374	8	382	349	17	366	399	15	414	157	4	161
Sydney Striders	17th	1440	326	12	338	235	11	246	450	24	474	259	10	269	109	4	113
The Scots College	18th	1328	010			249	18	267	605	36	641	329	18	347	70	3	73
Mounties	19th	1292	373	9	382	190	5	195	481	11	492	323	10	0	218	5	223
Blue Mountains	20th	1272	229	11	240	490	13	503	432	21	453			0	74	2	76
Ryde	21st	935	90	3	93	218	7	225	406	13	419	101	3	104	92	2	94
Forster	22nd	853	50	3	55	416	2	418	322	7	329	101	3	0	104	2	106
NSW Masters	23rd	825	235	5	240	121	3	124	128	3	131	144	4	148	180	2	182
Nepean	24th	823	233		240	173	5	178	466	19	485	66	4	70	86	4	90
University of NSW	25th	781	280	3	283	216	2	218	58	2	60	200	2	202	17	1	18
Nowra	26th	765	138	4	142		_		394	13	407	17	1	18	192	6	198
Kembla Joggers	27th	726	60	3	63	132	4	136	321	17	338			0	184	5	189
South Sydney	28th	682	137	3	140	20	2	22	177	9	186	236	6	242	90	2	92
Blacktown	29th	616	24	1	25	158	4	162	41	2	43	54	2	56	326	4	330
Epping	30th	581	196	3	199	92	1	93	115	2	117	30	2	32	137	3	140
Athletics Wollongong	31st	555	202		202	95	4	99	194	7	201	50	3	53			0
Balmain	32nd	527		1	1	138	4	142	170	9	179	144	5	149	53	3	56
Barker	33rd	514				236	3	239	270	5	275			0			0
Knox	34th	501				100	17	117	297	22	319	37	2	39	24	2	26
Girraween	35th	479	48	1	49	139	3	142	278	10	288			0			0
Macquarie Hunter	36th	380				88	1	89	71	5	76			0	212	3	215
Camden	37th	313	108	7	115	36	3	39	128	6	134			0	24	1	25
Gosford	38th	222							82	4	86	14	1	15	120	1	121
Newington	.=39th	215	20	1	21	74	5	79	96	3	99	15	1	16			0
Westlakes	.=39th	215							150	2	152	60	3	63			0
Mosman	41st	183				80	1	81	79	2	81	20	1	21			0
Parramatta City	42nd	159	96	1	97				24	1	25			0	36	1	37
Illawarra Blue Stars	43rd	127		4	4	41	1	42	80	1	81			0			0
Glenbrook	44th	100							66	3	69			0	30	1	31
Adamstown New Lambton	45th	71							38	2	40			0	30	1	31
Newcastle Runners	46th	59								1	1			0	56	2	58
Maitland	47th	56				24	1	25			0			0	30	1	31
Woodstock	48th	55	48	7	55						0			0			0
Wyong	49th	49							17	1	18	30	1	31			0
Hooked On Running	50th	39							37	2	39			0			0
Edgeworth	51st	22							20	1	21		1	1			0
Singleton	52nd	7				6	1	7			0			0			0



Rank	Club		Round 1			Round 2		Round 3		Round 4			Round 5		Total
		Track	Field	Overall	Track	Field	Overall	Overall	Track	Field	Overall	Track	Field	Overall	
1st	UTS Norths	307	47	354	676	264.5	940.5	1027	357	134	491	276	158	434	3246.5
2nd	Trinity Athletics	68	60	128	416	194	610	1279	331	337	668	141	54	195	2880
3rd	Asics Wests	322	265	587	220	339	559	944	202	207	409	75	105	180	2679
4th	Campbelltown	680.5	365	1045.5	308	261	569	741	13	30	43			0	2398.5
5th	St George	148.5	421	569.5	246	170	416	435	78	155	233			0	1653.5
6th	Westfields	333	122	455	198	80	278	357	54	144	198	173		173	1461
7th	Cherrybrook	358	219	577	168	122	290	372			0	124	24	148	1387
8th	Hills	249	50	299	129	80	209	651		60	60	135	24	159	1378
9th	Bankstown	142	217	359	106	174	280	395	120	24	144	116	60	176	1354
10th	Sydney Pacific	64		64	292	164.5	456.5	506	12	47	59	30		30	1115.5
11th	Illawong	117	40	157	211	24	235	556	15	30	45	16	30	46	1039
12th	The Scots College				199	50	249	286	226	86	312	70		70	917
13th	Sutherland	150		150	119		119	360	114		114	140		140	883
14th	Sydney Striders	198		198	104		104	250	229		229	24	30	54	835
15th	Randwick Botany Harriers	30	24	54	25	30	55	309	172	30	202	86		86	706
16th	Sydney University	126		126	61		61	199	30		30	125	84	209	625
17th	Nowra	114		114				274	17		17	192		192	597
18th	Ryde	75	15	90	126	12	138	256		71	71	24		24	579
19th	Nepean				29	20	49	346	66		66	15	54	69	530
20th	Kembla	60		60	68		68	265			0	120		120	513
21st	South Sydney	57	80	137	20		20	161	90	50	140		30	30	488
22nd	Athletics Wollongong	96	46	142	44	51	95	194	50		50			0	481
23rd	Mingara	48		48	95	20	115	221	83		83			0	467
24th	Blue Mountains	115		115	118		118	215			0			0	448
25th	Athletics East	54	30	84				246	30		30	74		74	434
26th	Balmain				14	24	38	170	98	46	144	36		36	388
27th	Knox Grammar							297	37		37	24		24	358
28th	Girraween					78	78	163			0			0	241
29th	Newington	20		20	74		74	96		15	15			0	205
30th	Camden	92		92	16		16	74			0			0	182
31st	Forster							106			0	74		74	180
32nd	The Kings Grammar				100		100				0			0	100
33rd	Gosford							82	14		14			0	96
34th	Westlakes							30	30	30	60			0	90
35th	Illawarra Blue Stars	83		83							0			0	83
36th	Adamstown New Lambton							38			0		30	30	68
37th	Glenbrook							66			0			0	66
38th	Maitland					24	24				0		30	30	54
39th	Epping							20			0		30	30	50
.=40th	Blacktown				30		30	17			0			0	47
.=40th	Wyong							17		30	30			0	47
42nd	Macquarie Hunter							19			0	24		24	43
43rd	Barker							34			0			0	34
44th	Mosman							11		20	20			0	31
45th	University of NSW							10			0	17		17	27
46th	Parramatta City							24			0			0	24
47th	Edgeworth							20			0			0	20
48th	Hooked On Running							7			0			0	7
49th	Singleton				6		6				0			0	6

#### 2016/17 Treleoar Shield Junior Pointscore - Men and Women



#### 2016/17 Treloar Shield Open Pointscore - Men and Women

Rank	Club		Round 1			Round 2		Round 3		Round 4			Round 5		Total
		Track	Field	Overall	Track	Field	Overall	Overall	Track	Field	Overall	Track	Field	Overall	
1st	Asics Wests	178	218	396	278	144	422	521	100	333	433	880	665	1545	3317
2nd	UTS Norths	194		194	237	123	360	524	71	139	210	884	45	929	2217
3rd	Sydney University		77	77	106		106	440	176	78	254	576		576	1453
4th	Sydney Pacific	80		80	93		93	237			0	480	120	600	1010
5th	Bankstown	41	48	89	42	24	66	70			0	368	184	552	777
6th	Illawong	54		54	52		52	53	20	30	50	524		524	733
7th	Cherrybrook	65	30	95	40	30	70	178			0	224	120	344	687
8th	Campbelltown	182		182	39		39	63			0	180	96	276	560
9th	St George	67	30	97	25		25	58	84	24	108	248		248	536
10th	Randwick Botany Harriers		30	30		20	20	88	46		46	188	68	256	440
11th	Westfields		24	24	65	17	82	17			0	248		248	371
12th	Hills				9	108	117	157			0	48		48	322
13th	Sutherland	48	20	68	74		74	25	24		24	80		80	271
14th	Athletics Easts				47		47	40	129		129	40		40	256
.=15th	Macquarie Hunter					22	22	13			0	68	120	188	223
.=15th	Mounties	24		24	24		24	59			0	116		116	223
17th	University of NSW	70		70	54		54	12	50		50			0	186
18th	Forster					104	104	54			0			0	158
19th	Trinity Athletics							50			0		80	80	130
.=20th	Blacktown												120	120	120
.=20th	Gosford												120	120	120
22nd	Barker College				59		59	59			0			0	118
23rd	Ryde				5		5	30			0		68	68	103
24th	Kembla Joggers				16		16	14			0	64		64	94
25th	South Sydney							4	24		24	60		60	88
26th	The Scots College							76			0			0	76
27th	Parramatta City		24	24							0	36		36	60
28th	Newcastle Runners											56		56	56
29th	Blue Mountains				41		41	13			0			0	54
.=30th	Mingara				10		10	11	16		16			0	37
.=30th	Mosman				20		20	17			0			0	37
.=32nd	Nepean							30			0			0	30
.=32nd	Nowra							30			0			0	30
.=32nd	Sydney Striders							30			0			0	30
.=32nd	Westlakes							30			0			0	30
36th	Illawarra Blue Stars							20			0			0	20

#### Treloar Shield 2016/17 Masters Pointscore - Men and Women

Rank	Club		Round 1			Round 2		Round 3	Round 4				Round 5		Total
		Track	Field	Overall	Track	Field	Overall	Overall	Track	Field	Overall	Track	Field	Overall	
1st	UTS Norths	391	284	675	469	117	586	548	93	187	280	378	54	432	2521
2nd	Mingara	270	227	497	85	134	219	84	84	168	252	127	30	157	1209
3rd	Asics Wests	207	24	231	166	93	259	246	50	110	160	195	78	273	1169
4th	Sydney Pacific	50		50	477	30	507	165	114	30	144	60	30	90	956
5th	Hills	216		216	98		98	250	57		57	94	120	214	835
6th	Mounties	227	50	277	94		94	245			0	102		102	718
7th	Athletics East	136		136				169	208		208	182		182	695
8th	NSW Masters	181	54	235	91	30	121	128	144		144	30	30	60	688
9th	Cherrybrook	47	84	131	50	104	154	211		24	24	37	24	61	581
10th	Illawong	139		139	103	68	171	140	84		84	46		46	580
11th	Blue Mountains	114		114	184	24	208	165			0	74		74	561
12th	Epping	74	122	196	61	31	92	95		30	30	47	60	107	520
13th	Blacktown	24		24	74	54	128	24	30	24	54	206		206	436
14th	Sydney Striders	128		128	131		131	80	30		30	31	24	55	424
15th	Campbelltown	160	24	184		60	60	15			0	60	71	131	390
16th	St George	41	78	119	17		17	109	70	24	94			0	339
17th	Sydney University	20		20	20		20	47	138		138	54		54	279
18th	Girraween	31	17	48	31	30	61	115			0			0	224
19th	Sutherland	33		33	55	24	79	20			0	60		60	192
20th	Bankstown		60	60				17	40		40		30	30	147
21st	Nepean				44	80	124				0	17		17	141
22nd	Randwick Botany	30		30				58			0	48		48	136
23rd	Ryde					60	60	30		30	30			0	120
24th	Balmain				31	69	100				0	17		17	117
25th	Camden	16		16	20		20	54			0		24	24	114
26th	Illawarra Blue Stars	35		35	41		41				0			0	76
27th	Athletics Wollongong	30	30	60							0			0	60
28th	Woodstock	48		48							0			0	48
29th	The Scots College							15	17		17			0	32
.=30th	Forster												30	30	30
.=30th	Glenbrook												30	30	30
32nd	Nowra	24		24							0			0	24



**<u>RBH Winter Results</u>** 

#### **Novice Championships 2016**

#### Novice Female 7km

1. Anna Fitzgerald 27:01

#### Novice Male 10k

3. Mark De Luca	33:53	Invitational 4k	
13. Daniel Hazan 15. Michael Hazan	36:24 36:54	3 <sup>rd</sup> /U18 Ryan Beatson 6 <sup>th</sup> /U14 Jade Cameron	13:53 16:20
<ol> <li>James Dawes</li> <li>Patrick O'Reilly</li> </ol>	37:42 42:00	12 <sup>th</sup> /55+ John McGrath	22:51

#### **Invitational Female 10k**

6. Audrey Amiya-Hall 39:48

#### **Invitational Male 10k**

3<sup>rd</sup>/U20 Rory Wiley 40:00

#### Novice Male 10k team

1<sup>st</sup> Randwick Botany Harriers 3,13,15,18



#### **NSW Road Championships 2016**

#### 10km Open Men

3. Matthew Hudson	30:06
8. Courtney Carter	30:44
10. Hary Summers	31:34
16. Mark De Luca	31:54
19. Nic Cope	32:03
28. Liam Ridings	32:41
83. Daniel Hazan	35:04
84. Michael Hazan	35:04
104. Manu Sivaraj	35:54
133. Jim Dawes	36:55
226. Roberto Spina	40:14
244. Patrick O'Reilly	41:00

#### Open Men 10k team

2<sup>nd</sup> Randwick Botany Harriers 1,4,10,27

#### 10km Men 40-44

41. Roberto Spina 40:14

#### 10km Men 45-49

1. Nic Cope	32:03
6. James Dawes	36:55

#### 10km Men 50-54

1. Manu Sivaraj	35:54
11. Patrick O'Reilly	41:00

#### Men 45-54 10k team

1st Randwick Botany Harriers 1,6,8,22

35:04

#### 10km Men U20

```
8. Daniel Hazan
```

## 10km Open Women

14. Audrey Amiya-Hall	37:49
36. Louise Arnott	39:19
<ol><li>42. Nicola Haris</li></ol>	41:08
87. Heidi Hunt	45:00
114. Biba Kajan	46:52

#### 10km Women 40-44

#### 10km Women 45-49

2. Louise Arnott	39:19
------------------	-------

#### 10km Women 55-59

2. Kajan Biba 46:52

#### 2.5k U14 Girls

9. Jade Cameron 9:16

#### **5km U16 Boys** 1. Drew Fryer 16:14



Matthew Hudson in leading pack



#### Cross Country Relays, Miranda, 28 May 2016

#### Open Men A, 4 x 4k, 48:37, 3rd

- 1. Gerard McPherson 12:53
- 2. Harry Summers 11:41
- 3. Courtney Carter 12:01
- 4. Matthew Hudson 12:02

#### Open Men B, 4 x 4k, 58:36, 16th

- 1. Lloyd Kempson 12:50
- 2. Michael Hazan 13:42
- 3. Roberto Spina 15:55
- 4. Neil Lynch 16:09

#### Men 35+, 4 x 4k, 1:01:17, 7th

- 1. Manu Sivaraj 14:15
- 2. Warren Williams 16:22
- 3. Patrick O'Reilly 15:50
- 4. Martin Considine 14:50

#### U20 Men, 4 x 3k, 42:01, 3rd

- 1. Kurt Fryer, 9:44
- 2. Patrick Xia, 11:45
- 3. Daniel Hazan, 10:26
- 4. Ryan Beetson, 10:06

Individual runs: Paul Feain 4k (65+), 22:44 Brooklyn Norton 3k (U16 boys), 11:50

#### Open Women A, 4 x 4k, 58:56, 4th

- 1. Lexy Gilmour 13:49
- 2. Lauren McKillop 14:40
- 3. Audrey Amiya-Hall 15:07
- 4. Anna Fitzgerald 15:20

#### Open Women B, 4 x 4k, 1:04:00, 6th

- 1. Louise Arnott 15:48
- 2. Nicola Harris 16:07
- 3. Cecily Buttler 15:16
- 4. Heidi Hunt 16:49

#### U20 Women, 4 x 3k, 45:12, 1st

- 1. Emily Hopper 10:59
- 2. Georgia Evans 11:46
- 3. Ruby Swadling 11:34
- 4. Lily Harding-Delooze 10:53

#### U18 Women, 4 x 3k, 58:00, 9th

- 1. Ellen Kriedemann, 12:56
- 2. Hannah Parker, 15:40
- 3. Kate Arnol, 16:10
- 4. Stacey Daunt, 13:14

#### U14 Women, 4 x 2k, 30:31, 4th

- 1. Jade Cameron 7:15
- 2. Lily Finati 7:51
- 3. Sophie Ferenczi 8:04
- 4. Paris Tier 7:21



Open Men team: Harry Summers, Courtney Carter, Gerard McPherson, Matt Hudson



U20 Women: Emily Hopper, Ruby Swadling, Lily Harding-Delooze, Georgia Evans



## Long Course Cross Country, Nowra, 26 June 2016

U14 Female, 3k		<b>Open Female, 10k, 1<sup>st</sup> a</b>	s team
14. Jade Cameron	11:41	1. Kate Spencer	36:57
16. Paris Tier	11:51	2. Katelyn Simpson	37:44
		5. Lexy Gilmour	39:18
U17 Female, 4k		12. Audrey Amiya-Hall	43:15
10. Stacey Daunt	17:26	23. Heidi Hunt	47:16
U18 Female, 4k		Open Male, 10k, 1 <sup>st</sup> as t	eam
6. Georgia Evans	16:02	1. Harry Summers	32:07
0. Georgia Evans	10.02	3. Courtney Carter	33:03
U20 Female, 6k		6. Mark De Luca	33:59
4. Lily Harding-Delooze	23:17	9. Nic Cope	34:54
4. Lify Harding-Delooze	23.17	15. Loyd Kempson	36:20
T115 M-1- 41-		29. Michael Hazan	38:23
U15 Male, 4k	1 . 10	33. Manu Sivaraj	39:07
15. Patrick Xia	15:18	48. Jim Dawes	41:24
U16 Male, 4k			
3. Drew Fryer	13:44	45-49 Male, 10k	
12. Brooklyn Norton	15:50	1. Nic Cope	34:54
		7. Jim Dawes	41:24
U17 Male, 6k		7. Jiii Dawes	71.27
5. William Keir	20:54	50+ Male, 10k	
		1. Manu Sivaraj	39:07
U18 Male, 6k		1. Ivianu Sivaraj	59.07
1. Zachary Facioni	19:26		
12. Ryan Beetson	21:20		
12. Ryan Decision	21.20		

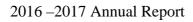
#### U20 Male, 8k

5. Kurt Fryer		
17. Daniel Hazan		

27:42 30:11



Open Men race winner Harry Summers





#### NSW Road Relays, Ourimbah, 16 July 2016

#### Open Men A, 4 x 4k, 47:05, 1st

Jeffrey Hunt	11:45
Courtney Carter	11:43
Ben Moreau	11:52
Zac Facioni	11:45

#### Individual Men Open, 4k

Harry Summers	11:33

#### Open Men B, 4 x 4k, 52:08, 7th

Michael Hazan	13:27
Lloyd Kempson	12:51
Sam Byrne	12:41
Gerald Macpherson	13:09

35+ Men, 4 x 4k, 53:59, 1st		
Nic Cope	12:15	
Many Sivaraj	13:43	
U20 Men, 4 x 4k, 52:04, 2nd		
Stefan Music	12:38	
Ryan Beetson	13:36	
Kurt Fryer	12:32	
Daniel Hazan	13:18	

James Dawes	14:29
Garry Howard	13:32

Open Women, 4 x 4	k, 56:27, 2nd
Georgia Evans	14:53
Kate Spencer	13:00
Emily Hopper	14:18
Lexy Gilmour	14:16

#### Individual Women Open , 4k 15:53

Mikayla Hopper Heidi Hunt 16:06



11th consecutive victory: Jeff Hunt, Zac Facioni, Courtney Carter and Ben Moreau



## NSW Short Course Cross Country, UpJohn Park, 30 July 2016

U14 Female 2.5k		Open Male 7.5k, 3 <sup>rd</sup> as tear	n
13. Jade Cameron	9:25	1. Harry Summers	22:43
14. Paris Tier	9:38	6. Courtney Carter	23:47
23. Sophie Ferenczi	10:28	9. Jeff Hunt	24:07
		13. Nic Cope	24:31
U16 Male 2.5k		28. Sam Byrne	25:25
1. Drew Fryer	8:03	47. Manu Sivaraj	27:33
1. Drew Hyer	0.05	60. James Dawes	29:00
		71. Patrick O'Reilly	31:23
U18 Female 2.5k			
2. Georgia Evans	8:48	45-49Male 7.5k	
		1.Nic Cope	24:31
U18 Male 5k		8. Jim Dawes	29:00
1. Zac Facioni	15:20		
12. William Keir	16:46	50+ Male 7.5k	
17. Ryan Beetson	17:14	1. Manu Sivaraj	27:33
		2. Patrick O'Reilly	31:23
U20 Male 5k		-	
3. Kurt Fryer	15:56		
12. Daniel Hazan	17:10		

## Open Female 7.5k, 1st as team

1. Kate Spencer	27:01
2. Lexie Gilmour	27:44
3. Lauren McKillop	28:59
5. Audrey Amiya-Hall	29:34
22. Heidi Hunt	32:56
20. Emma Jenkins	20:01
29. Julianne Broberg	20:56
33. Cecily Butler	21:04

40-44	Female	
2 11 1	· TT /	

3.	Heid	Hunt	

32:56



## Australian Cross Country Championhsips, Canberra, 20 August 2016

<b>Girls 12 years 3k</b> 18. Sophie Ferenczi	11:43	<b>Boys 12 years 3k</b> 4. Bailey Hubler	10:35
U14 Female 3k 50. Jade Cameron	12:01	<b>U16 Male 4k</b> 25. Drew Fryer	13:28
<b>U18 Female 4k</b> 8. Georgia Evans	14:33	<b>U18 Male 6k</b> 1. Zachary Facioni	18:59
<ul> <li>U20 Female 6k</li> <li>9. Emily Hopper</li> <li>U23 Female 10k</li> <li>1. Kate Spencer</li> </ul>	22:24	<b>U20 Male 8k</b> 17. Kurt Fryer 48. Daniel Hazan	26:11 28:24
3. Kaitlyn Simpson	36:25		
<b>Open Female 10k</b> 3. Kate Spencer 6. Kaitlyn Simpson 12 Lexy Gilmour	35:38 36:25 37:30		



Zac Facioni winning National U18 title



## Randwick Botany Harriers Track and Field Performance - Men 2016/2017 Season

Event	Wind	Name	Age	Place	Date	Venue
60m						
7.29	-0.5	Lachlan Little	22	2nd/H3	18/02/2017	SOPAC
100m						
11.64	0.0	Lachlan Little	22	7th/H1	18/02/2017	SOPAC
11.87	-2.2	Declan Stupak-Horgan	18	6th/H3	21/01/2017	Bankstown
12.17	0.5	Greg Allen	16	6th/H1	3/02/2017	SOPAC
12.23	-4.0	Declan Stupak-Horgan	17	6th/H2	8/10/2016	Campbelltown
12.43	0.3	Xavier Zuccon	16	6th/H3	3/02/2017	SOPAC
16.43	-2.5	Graham Ryan	74	3rd/70- 74	4/03/2017	SOPAC
200m						
22.45	1.3	Declan Stupak-Horgan	17	6th	15/10/2016	SOPAC
22.75	-0.2	Declan Stupak-Horgan	18	4th/H2	4/02/2017	SOPAC
22.84	-3.3	Declan Stupak-Horgan	18	4th/H2	25/02/2017	SOPAC
24.90	-0.4	Greg Allen	16	5th/H3	4/02/2017	SOPAC
29.82	-0.6	Rory Willey	13	2nd/H11	21/01/2017	Bankstown
33.81	-0.6	Graham Ryan	74	1st/60+	18/12/2016	SOPAC
wind assiste	ed .					
22.52	2.1	Declan Stupak-Horgan	17	4th/H2	15/10/2016	SOPAC



Steve Solomon winning his 4th National title

400m					
45.44	Steven Solomon	23	1st	4/06/2016	Townswille
45.52	Steven Solomon	23	4th/r2	23/06/2016	Madrid Oordegem,
45.61	Steven Solomon	23	1st	11/07/2016	BEL
45.72	Steven Solomon	23	1st	3/06/2016	Townswille



~~~~~~~~~~~~~~~~~~~~~~~~~~~~~~~~~~~~~~					
45.91	Steven Solomon	23	1st	2/07/2016	Nottwil, SWI
45.98	Steven Solomon	23	1st	16/04/2016	Canberra
46.66	Steven Solomon	24	1st	1/04/2017	SOPAC
46.16	Steven Solomon	23	7th	23/07/2016	London, UK
46.18	Steven Solomon	24	1st	4/03/2017	Turlock, USA
46.22	Steven Solomon	23	2nd	26/06/2016	Murcia, ESP
46.26	Steven Solomon	23	2nd/r2	9/07/2016	Kortrijk, BEL
46.36	Steven Solomon	23	3rd/H1	11/06/2016	Geneva, SWI
51.33	Declan Stupak-Horgan	17	6th/H1	16/10/2016	SOPAC
51.38	James Roff	31	7th/H2	24/02/2017	SOPAC
51.50	Declan Stupak-Horgan	18	7th/H3	24/02/2017	SOPAC
51.52	Declan Stupak-Horgan	18	7th/H1	4/02/2017	SOPAC
53.34	Declan Stupak-Horgan	18	1st/H3	11/02/2017	SOPAC
54.43	Gary Howard	42	1st/40+	17/12/2016	SOPAC
55.34	Gary Howard	43	5th/H3	11/02/2017	SOPAC
65.94	, Rory Wylie	12	3rd/U14	18/12/2016	SOPAC
800m					
1.51.57	Edward Vining	27	3rd	26/02/2017	SOPAC
1.52.32	Edward Vining	27	2nd	18/02/2017	SOPAC
1.53.36	Edward Vining	27	1st/H2	24/02/2017	SOPAC
1.54.20	Anthony Vlatko	16	, 4th	18/03/2017	Bankstown
1.55.21	, Anthony Vlatko	16	6th	18/02/2017	SOPAC
1.55.59	, Stefan Music	18	6th	18/12/2016	SOPAC
1.56.44	Anthony Vlatko	16	2nd	4/02/2017	SOPAC
1.56.51	, Anthony Vlatko	16	3rd/H1	24/02/2017	SOPAC
1.56.59	, Stefan Music	19	3rd/H2	4/02/2017	SOPAC
1.57.05	Stefan Music	18	, 5th	19/11/2016	ES MARKS
1.57.37	Anthony Vlatko	15	2nd	12/11/2016	SOPAC
1.59.04	Anthony Vlatko	15	2nd	16/10/2016	SOPAC
1.59.94	Stefan Music	19	9th/H1	11/03/2017	SOPAC
2.00.25	Michael Hazan	27	1st/H3	11/03/2017	SOPAC
2.00.42	Stefan Music	19	5th/H1	24/02/2017	SOPAC
2.00.59	Anthony Vlatko	16	2nd/H2	3/02/2017	SOPAC
2.01.21	Gary Howard	42	1st/40+	18/12/2016	SOPAC
2.02.14	, Stefan Music	19	, 6th	5/02/2017	SOPAC
2.02.29	Lloyd Kempson	22	9th	19/11/2016	ES MARKS
2.02.77	, Michael Hazan	27	7th/H1	24/02/2017	SOPAC
2.02.78	Charles McGrath	16	7th/H3	11/03/2017	SOPAC
2.04.09	Drew Fryer	16	6th/H4	11/03/2017	SOPAC
2.04.17	, Gary Howard	42	, 4th	25/09/2016	Bankstown
2.04.82	Anthony Vlatko	15	1st/H2	15/10/2016	SOPAC
2.06.99	Alex Talbot	15	1st/H6	11/03/2017	SOPAC
2.07.63	Charles McGrath	16	5th/H1	3/02/2017	SOPAC
2.07.87	Charles McGrath	16	11th/H2	18/02/2017	SOPAC
2.12.27	Alex Talbot	15	8th/H3	18/02/2017	SOPAC
2.12.94	Patrick Xia	14	4th/H4	19/11/2016	ES MARKS
		± T			

**Bailey Hubler** 



2.13.41	Balley Hubler	13	3rd/H6	11/03/2017	SOPAC
2.14.08	Patrick Xia	15	6th/H2	3/02/2017	SOPAC
2.14.93	Bailey Hubler	13	3rd/H3	18/02/2017	SOPAC
2.15.43	Patrick Xia	14	1st/U14	18/12/2016	SOPAC
2.15.50	Bailey Hubler	12	7th/H4	19/11/2016	ES MARKS
2.15.66	Bailey Hubler	13	1st	3/02/2017	SOPAC
2.15.74	Rory Wylie	13	5th/H6	11/03/2017	SOPAC
2.26.21	Jack Davis	13	4th/H7	11/03/2017	SOPAC
2.32.21	Rory Wylie	12	9th/H5	19/11/2016	ES MARKS
1000m					
2.37.01	Gary Howard	43	4th/H2	28/01/2017	Glendale
1500m					
3.40.17	Joshua Wright	25	3rd/B	17/06/2016	Burnaby, CAN
3.42.45	Edward Vining	27	2nd	19/01/2017	Melbourne
3.43.56	Edward Vining	27	4th	4/02/2017	SOPAC
3.43.82	Edward Vining	26	5th	28/01/2017	Glendale
3.44.10	Edward Vining	26	3rd	18/03/2017	Bankstown
3.46.37	Morgan McDonald	20	3rd	15/05/2016	Lincoln, USA
3.47.47	Morgan McDonald	20	2nd	14/05/2016	Lincoln, USA
3.51.51	Zac Facioni	18	8th	19/01/2017	Melbourne
3.54.86	Zac Facioni	18	3rd/H2	23/02/2017	SOPAC
3.55.87	Matthew Hudson	32	5th	11/02/2017	SOPAC
3.57.78	Stefan Music	19	5th/H2	23/02/2017	SOPAC
3.58.92	Matthew Hudson	32	6th/H4	23/02/2017	SOPAC
3.59.07	Stefan Music	19	4th/H1	21/01/2017	Bankstown
3.59.39	Zac Facioni	18	1st	15/09/2016	SOPAC
4.00.08	Zac Facioni	18	9th	25/02/2017	SOPAC
4.00.16	Stefan Music	19	4th	3/02/2017	SOPAC
4.01.03	Kurt Fryer	19	5th	3/02/2017	SOPAC
4.03.88	Kurt Fryer	19	7th/H1	21/01/2017	Bankstown
4.05.00	Sam Byrne	21	7th/H1	23/02/2017	SOPAC
4.09.04	Anthony Vlatko	16	2nd	5/02/2017	SOPAC
4.09.57	Stefan Music	19	10th/B	18/03/2017	Bankstown
4.10.71	Drew Fryer	16	2nd	18/03/2017	Bankstown
4.13.67	Anthony Vlatko	15	3rd	14/10/2016	SOPAC
4.16.53	Charles McGrath	16	7th	18/03/2017	Bankstown
4.17.53	Drew Fryer	16	6th	5/02/2017	SOPAC
4.18.47	Michael Hazan	27	3rd/H2	11/02/2017	SOPAC
4.20.02	Ryan Beetson	17	7th	15/10/2016	SOPAC
4.22.80	Charles McGrath	15	4th/H2	13/10/2016	SOPAC
4.25.45	Anthony Vlatko	15	1st/H1	13/10/2016	SOPAC
4.26.06	Charles McGrath	16	10th	5/02/2017	SOPAC
4.28.02	Alex Talbot	14	4th	15/10/2016	SOPAC
4.28.30	Lloyd Kempson	22	9th	17/06/2017	Bankstown
4.31.63	Bailey Hubler	13	7th/H2	21/01/2017	Bankstown

13

3rd/H6 11/03/2017

SOPAC



40000					
4.33.85	Bailey Hubler	13	1st	5/02/2017	SOPAC
4.35.72	Rory Wylie	13	10th/H3	23/02/2017	SOPAC
4.35.76	Alex Talbot	15	10th/H2	21/01/2017	Bankstown
4.36.52	William Keir	17	1st/H5	22/10/2016	SOPAC
4.39.80	Rory Wylie	13	7th/H2	18/03/2017	Bankstown
4.40.48	Patrick Xia	15	12th	5/02/2017	SOPAC
4.40.54	Rory Wylie	13	6th	5/02/2017	SOPAC
4.41.83	Patrick Xia	15	4th/H3	22/10/2016	SOPAC
4.43.37	Charles McGrath	15	12th	14/10/2016	SOPAC
4.47.88	Rory Wylie	13	14th/H2	11/02/2017	SOPAC
4.54.71	Alex Talbot	15	4th	5/02/2017	SOPAC
5.05.07	Rory Wylie	13	8th/H3	21/01/2017	Bankstown
5.08.40	Rory Wylie	12	10th	17/12/2016	SOPAC
9.13.83	Graham Ryan	74	3rd/60+	18/12/2016	SOPAC
mile					
4.05.45	Edward Vining	26	5th	10/12/2016	Sydney
mile indoors					
4.10.74	Morgan McDonald	21	2nd	21/01/2017	Madison, USA
3000m					
8.20.39	Martin Mashford	30	11th/A	10/11/2016	Melbourne
8.27.31	Zac Facioni	17	1st	15/09/2016	SOPAC
8.28.51	Edward Vining	26	3rd/B	12/11/2016	SOPAC
8.32.02	Zac Facioni	17	14th/A	12/11/2016	SOPAC
8.35.68	Zac Facioni	17	5th	8/12/2016	Melbourne
8.51.56	Lloyd Kempson	22	12th/B	12/11/2016	SOPAC
8.55.29	Nicholas Cope	47	8th/C	12/11/2016	SOPAC
8.57.34	Sam Byrne	21	1st	18/03/2017	Bankstown
8.57.96	Mark De Luca	27	14th/B	12/11/2016	SOPAC
9.02.30	Drew Fryer	16	4th	3/02/2017	SOPAC
9.10.58	Drew Fryer	15	3rd	13/10/2016	SOPAC
9.14.57	Drew Fryer	15	5th/D	12/11/2016	SOPAC
9.20.70	Ryan Beetson	17	7th	14/10/2016	SOPAC
9.28.62	Kurt Fryer	18	17th/B	12/11/2016	SOPAC
9.31.33	William Keir	17	1st/F	12/11/2016	SOPAC
9.34.07	Charles McGrath	15	7th/E	12/11/2016	SOPAC
9.40.92	Alex Talbot	15	3rd	3/02/2017	SOPAC
9.47.20	Michael Hazan	26	13th/D	12/11/2016	SOPAC
9.50.18	Alex Talbot	14	7th	13/10/2016	SOPAC
9.54.17	Bailey Hubler	12	5th/F	12/11/2016	SOPAC
10.17.26	Patrick Xia	14	17th/F	12/11/2016	SOPAC
10.41.44	Jim Dawes	45	14th/G	12/11/2016	SOPAC
10.56.10	Rory Wylie	12	4th	18/12/2016	SOPAC

3000m indoors



400000					New York,
7.51.19	Morgan McDonald	21	2nd	4/02/2017	USA
8.12.58	Morgan McDonald	21	1st	24/02/2017	Geneva, USA

Morgan McDonald lowered 5000m record this season

5000m					
13.29.79	Morgan McDonald	20	5th	10/06/2016	Eugene, USA
13.34.78	Morgan McDonald	20	3rd/B	1/05/2016	Palo Alto, USA
14.11.73	Morgan McDonald	20	2nd/H2	28/05/2016	Eugene, USA
14.13.20	Matthew Hudson	32	1st	18/02/2017	SOPAC
14.36.1h	Matthew Hudson	32	8th	2/03/2017	Melbourne
14.36.91	Jeremy Roff	33	20th/A	12/06/2016	Portland, USA
14.46.11	Zac Facioni	18	11th	18/02/2017	SOPAC
14.53.65	Matthew Hudson	31	1st	18/12/2016	SOPAC
15.00.75	Mark De Luca	28	5th/B	18/02/2017	SOPAC
15.14.35	Mark De Luca	27	2nd	19/11/2016	ES MARKS
15.30.61	Sam Byrne	21	5th/C	18/02/2017	SOPAC
15.41.40	Liam Ridings	27	6th	18/12/2016	SOPAC
15.44.32	William Keir	18	3rd/D	18/02/2017	SOPAC
15.54.99	Ryan Beetson	18	6th/D	18/02/2017	SOPAC
15.58.38	William Keir	17	8th	19/11/2016	ES MARKS
16.28.47	Damien Simpson	40	3rd/E	18/02/2017	SOPAC
16.39.31	Michael Hazan	27	6th/E	18/02/2017	SOPAC
19.24.34	Peter Spehr	56	17th/F	18/02/2017	SOPAC
19.14.74	Peter Spehr	55	3rd	4/03/2017	SOPAC
5000m indoors					
14.04.44	Morgan McDonald	21	1st	25/02/2017	Geneva, USA
Half Marathon					
66.15	Courtney Carter	29	7th	3/07/2016	Gold Coast
68.05	Ben Moreau	35	4th	16/10/2016	Melbourne
68.24	Ben Moreau	35	4th	18/09/2016	Sydney



-					
N	/lark De Luca	27	18th	3/07/2016	Gold Coast
Ν	Natthew Hudson	32	4th	15/05/2016	Sydney



Jeff Hunt leading our team to 11<sup>th</sup> consecutive Road Relays victory

Marathon	I					
2.16.09		Jeff Hunt	34	17th	17/04/2016	Hamburg, GER
2.19.43		Ben Moreau	35	26th	24/04/2016	London
4x1500m		Manu Sivaraj, Patrick				
		O'Reilly, Roger Moresi,				
20.03.94		Gary Howard	160+	3rd	27/11/2016	Blacktown
Long Jum	p					
7.19	1.5	Lachlan Little	22	5th	24/02/2017	SOPAC
3.02	-0.5	Graham Ryan	74	1st/60+	18/12/2016	SOPAC
wind assis	t a d					
WING 45515	leu			1st/70-		
2.88	2.6	Graham Ryan	74	74	4/03/2017	SOPAC
Triple Jum	מו					
7.91	-0.4	Rory Wylie	12	5th/U14	18/12/2016	SOPAC
High Jump	כ					
1.85		Nicholas Kollias	16	3rd	3/02/2017	SOPAC
1.60		Louis Goldsmith	14	3rd	4/02/2017	SOPAC
Shot Put (	5kg)					
10.32		Daniel Jennings	20	2nd	24/02/2017	SOPAC
9.61		Daniel Jennings	20	3rd	21/01/2017	Bankstown
Shot Put (	Aka)					
9.77	-115 <i>1</i>	Daniel Jennings	20	2nd	18/02/2017	SOPAC
10.16		Daniel Jennings	20 19	1st/U20	8/08/2016	Greystanes
10.10		Daniel Jennings	19	134 020	0/00/2010	Greystaries



10.69	Daniel Jennings	19	3rd	22/10/2016	SOPAC
Discus (1kg)					
20.79	Daniel Jennings	20	6th	25/02/2017	SOPAC
20.31	Daniel Jennings	20	2nd	18/02/2017	SOPAC
15.60	Graham Ryan	74	4th/60+	18/12/2016	SOPAC
13.57	Rory Wylie	12	5th/U14	18/12/2016	SOPAC
Javelin (600g)					
13.64	Graham Ryan	74	4th/60+	18/12/2016	SOPAC
Pole Vault					
3.40	Anthony Rizzo	24	1st	22/10/2016	SOPAC
2.90	Anthony Rizzo	24	2nd	8/10/2016	Campbelltown
3.30	Anthony Rizzo	25	2nd	21/01/2017	Bankstown
Pentathlon					
1543	Graham Ryan	74	2nd/60+	18/12/2016	SOPAC



## Randwick Botany Harriers Track and Field Performance - Women 2016/2017 Season

Event	Wind	Name	Age	Place	Date	Venue
100m						
12.66	2.0	Mia Economou	15	2nd/H3	13/10/2016	SOPAC
12.72	-1.0	Charlotte McGill	14	2nd/H2	13/10/2016	SOPAC
12.87	1.8	Charlotte McGill	14	9th	13/10/2016	SOPAC
12.97	1.2	Charlotte McGill	15	7th/H1	3/02/2017	SOPAC
13.01	-0.2	Mia Economou	16	3rd/H1	4/02/2017	SOPAC
13.03	0.9	Mia Economou	15	10th	13/10/2016	SOPAC
13.09	-0.1	Mia Economou	16	8th	4/02/2017	SOPAC
13.18	-1.2	Charlotte McGill	15	6th/H2	24/02/2017	SOPAC
13.33	-2.5	Charlotte McGill	15	10th/H2	11/03/2017	SOPAC
13.34	-4.1	Mia Economou	16	2nd/H3	21/01/2017	Bankstown
13.35	-2.8	Charlotte McGill	14	3rd/H3	8/10/2016	Campbelltown
13.46	-2.3	Rachel MacCulloch	17	9th/H1	14/02/2017	SOPAC
13.62	NWI	Mia Economou	15	4th	1/10/2016	SOPAC
14.72	-1.7	Sharna-Lea Chandler	17	8th/H6	21/01/2017	Bankstown
wind assis	sted					
12.72	2.5	Mia Economou	15	5th	17/12/2016	SOPAC
200m						
26.18	-2.1	Mia Economou	15	1st	21/10/2016	SOPAC
26.21	-0.4	Mia Economou	15	3rd/H3	14/10/2016	SOPAC
26.30	-0.3	Mia Economou	15	3rd	17/12/2016	SOPAC
26.45	1.9	Mia Economou	15	9th	14/10/2016	SOPAC
26.55	0.1	Mia Economou	16	3rd/H4	21/01/2017	Bankstown
26.86	0.8	Charlotte McGill	15	5th/H2	11/02/2017	SOPAC
26.98	-0.8	Mia Economou	16	3rd/H1	5/02/2017	SOPAC
30.02	-1.8	Sharna-Lea Chandler	17	7th/H8	21/01/2017	Bankstown
wind assis	sted					
25.42	2.1	Charlotte McGill	14	4th/H2	12/11/2016	SOPAC





Lora Storey on her way to win at Nationals

400m					
53.71	,Lora Storey	27	1st	24/02/2017	SOPAC
54.51	Lora Storey	27	4th	27/02/2017	SOPAC
54.35	Molly Blakey	19	1st	1/07/2016	Suwalki, POL
54.61	Lora Storey	27	1st	17/12/2016	SOPAC
55.35	Lora Storey	27	2nd	10/12/2017	SOPAC
55.49	Molly Blakey	19	7th/H6	19/07/2016	Bydgoszcs, POL
55.52	Lora Storey	27	1st	26/02/2017	SOPAC
60.29	Rebecca Touma	14	4th	5/02/2017	SOPAC
55.92	Molly Blakey	19	4th	5/06/2016	Townsville
56.92	Molly Blakey	19	5th	5/06/2016	Mannheim, GER
61.56	Rebecca Touma	14	1st/H1	4/02/2017	SOPAC
63.18	Amelia Stynes	14	5th/H2	14/10/2016	SOPAC
64.73	Sharna-Lea Chandler	17	1st/H5	14/01/2017	Wollongong
66.30	Sharna-Lea Chandler	17	7th/H1	4/02/2017	SOPAC
69.15	Hannah Parker	14	7th/U16	17/12/2016	SOPAC



Selma Kajan on the start line in Rio



2.01.27	Selma Kajan	25	4th	30/06/2016	Barcelona, Spain
2.01.67	Lora Storey	27	1st	1/05/2016	Palo Alto, USA
2.01.67	Selma Kajan	25	5th	7/06/2016	Montreuil, France
2.01.90	Lora Storey	27	2nd	11/03/2017	Canberra
2.02.58	Lora Storey	27	4th	12/06/2016	Portland, USA
2.02.62	Lora Storey	27	2nd	23/06/2016	Portland, USA
2.02.92	Lora Storey	27	5th	19/06/2016	Victoria, CAN
2.03.12	Selma Kajan	25	4th	13/07/2016	Lignano, Italy
2.03.44	Lora Storey	27	1st	17/02/2017	Canberra
2.03.49	Lora Storey	27	1st	10/07/2016	Gold Coast
2.03.51	Selma Kajan	25	2nd	14/06/2016	Nancy, France
2.03.62	Lora Storey	27	1st	28/01/2017	Glendale
2.04.65	Selma Kajan	25	2nd	18/05/2016	Nijmegen, Netherland
2.04.76	Selma Kajan	25	7th	17/07/2016	Padova, Italy
2.04.87	Lora Storey	27	8th	20/05/2016	Los Angeles, USA
2.04.99	Lora Storey	27	8th	17/06/2016	Burnaby, CAN
2.05.11	Lora Storey	27	1st	31/03/2017	SOPAC
2.05.20	Selma Kajan	25	7th/H3	17/08/2016	Rio de Jeneiro, Brasil
2.05.30	Abigail Regan	26	5th	17/02/2017	Canberra
2.05.32	Abigail Regan	26	7th	11/03/2017	Canberra
2.05.36	Abigail Regan	26	3rd	28/01/2017	Glendale
2.05.56	Lora Storey	27	1st	3/04/2017	SOPAC
2.06.00	Selma Kajan	25	10th	9/06/2016	Oslo, Norway
2.06.33	Selma Kajan	25	11th	29/05/2016	Oordegem, Belgium
2.06.69	Abigail Regan	27	3rd/H1	31/03/2017	SOPAC
2.06.92	Lora Storey	27	1st	25/02/2017	SOPAC
2.07.21	Selma Kajan	25	9th	18/06/2016	Nivelles, Belgium
2.07.64	Amy Harding-Delooze	18	5th	28/01/2017	Glendale
2.08.42	Abigail Regan	27	8th	2/04/2017	SOPAC
2.09.26	Abigail Regan	26	1st	18/12/2016	SOPAC
2.09.29	Abigail Regan	27	5th	25/02/2017	SOPAC
2.09.54	Amy Harding-Delooze	18	6th	17/02/2017	Canberra
2.11.33	Lora Storey	27	1st	24/02/2017	SOPAC
2.11.52	Abigail Regan	26	2nd/H2	25/02/2017	SOPAC
2.12.06	Amy Harding-Delooze	18	1st	5/02/2017	SOPAC
2.14.19	Lily Harding-Delooze	18	3rd/H1	28/03/2017	SOPAC
2.14.59	Lily Harding-Delooze	18	7th	29/03/2017	SOPAC
2.14.80	Georgia Evans	17	4th	19/11/2016	ES MARKS
2.16.00	Lily Harding-Delooze	18	4th	18/03/2017	Bankstown
2.17.80	Georgia Evans	17	1st	15/10/2016	SOPAC
2.25.23	Amelia Stynes	14	1st/H1	16/10/2016	SOPAC
2.27.60	Amelia Stynes	14	1st/H1	15/10/2016	SOPAC
1500m			<i>.</i>		
4.11.82	Katelyn Simpson	22	8th/rA	12/06/2016	Portland, USA
4.16.89	Abigail Regan	27	3rd	4/02/2017	SOPAC
4.18.06	Abigail Regan	27	1st	21/01/2017	Bankstown



5000m

4.23.20	Amy Harding-Delooze	18	8th	4/02/2017	SOPAC
4.25.37	Abigail Regan	27	5th	12/03/2017	Canberra
4.25.38	Amy Harding-Delooze	18	11th/H2	22/07/2016	Bydgoszcz, POL
4.25.57	Amy Harding-Delooze	18	6th	17/06/2017	Bankstown
4.27.23	Georgia Evans	18	5th	26/02/2017	SOPAC
4.27.77	Georgia Evans	18	9th	4/02/2017	SOPAC
4.29.34	Amy Harding-Delooze	18	5th	2/07/2016	Suwalki, POL
4.32.84	Georgia Evans	18	3rd/H1	24/02/2017	SOPAC
4.37.86	Lily Harding-Delooze	18	12th	10/12/2016	SOPAC
4.42.62	Lily Harding-Delooze	18	4th	27/03/2017	SOPAC
4.43.65	Lily Harding-Delooze	18	4th/H1	26/03/2017	SOPAC
4.44.95	Georgia Evans	17	3rd	16/10/2016	SOPAC
4.48.99	Anna Fitzgerald	39	3rd	10/12/2016	SOPAC
4.49.08	Anna Fitzgerald	40	3rd	11/02/2017	SOPAC
4.59.41	Davina Smith	25	11th	17/12/2016	SOPAC
5.03.23	Mikayla Hopper	16	5th	15/10/2016	SOPAC
3000m					
9.18.16	Katelyn Simpson	22	2nd/A	12/11/2016	SOPAC
9.43.60	Abigail Regan	26	5th/A	12/11/2016	SOPAC
9.49.27	Lauren McKillop	26	8th/A	12/11/2016	SOPAC
9.58.36	Lily Harding-Delooze	18	13th	12/11/2016	Homebush
10.03.67	Audrey Amiya-Hall	23	14th/A	12/11/2016	SOPAC
10.12.32	Anna Fitzgerald	39	2nd/B	12/11/2016	SOPAC
10.40.49	Anna Fitzgerald	39	3rd	25/09/2016	Bankstown
				and the second se	



Kate Spencer broke club's 5000m record this season

15.28.47	Kate Spencer	21	7th/rA	12/06/2016	Portland, USA
15.33.40	Kate Spencer	21	9th	20/05/2016	Eagle Rock, USA
15.59.73	Kate Spencer	21	3rd	1/05/2016	Palo Alto, USA
16.36.28	Kate Spencer	22	18th	18/05/2016	Los Angeles, USA
17.38.82	Audrey Amiya-Hall	23	5th	18/12/2017	SOPAC
17.40.8h	Anna Fitzgerald	40	8th	2/03/2017	Melbourne
17.44.02	Anna Fitzgerald	40	9th	18/02/2017	SOPAC
18.03.72	Anna Fitzgerald	40	1st	4/03/2017	SOPAC



10000m						
37.45.4h		Anna Fitzgerald	39	1st	31/10/2016	Perth
Half Mara	thon					
1.34.38		Heidy Hunt		11th	28/08/2016	Homebush
Marathon	1		22		1 1 100 1001 0	
2.54.01		Julianne Broberg	23	1st	14/08/2016	Adelaide
90m hurd	loc					
wind assis						
13.53	2.4	Mia Economou	15	5th	14/10/2016	SOPAC
13.35	2.4		15	501	14/10/2010	501710
100m hur	dles (84	cm)				
15.76	0.5	, Tullia Votano	18	4th	3/02/2017	SOPAC
100m hur	dles (76.	.2)				
15.92	-0.1	Mia Economou	16	3rd	21/01/2017	Bankstown
16.05	-0.2	Mia Economou	15	3rd/H2	12/11/2016	SOPAC
16.38	1.0	Mia Economou	16	2nd	18/02/2017	SOPAC
17.08	-0.2	Mia Economou	16	5th	5/02/2017	SOPAC
3000m wa	alk					
16.27.71		Olivia Thomson	13	3rd	4/02/2017	SOPAC
16.42.13		Hannah Parker	14	2nd	21/10/2016	ES Marks
16.55.23		Olivia Thomson	13	7th	21/01/2017	Bankstown
16.59.12		Olivia Thomson	12	7th	19/11/2016	ES Marks
17.02.85		Olivia Thomson	12	3rd	21/10/2016	ES Marks
17.09.96		Hannah Parker	14	5th	15/10/2016	SOPAC
17.28.48		Hannah Parker	14	4th	1/10/2016	SOPAC
17.40.27		Hannah Parker	14	9th	19/11/2016	ES Marks
17.43.46		Hannah Parker	15	5th	11/03/2017	SOPAC
17.49.47		Hannah Parker	14	1st/U16	18/12/2016	SOPAC
18.08.24		Hannah Parker	15	12th	21/01/2017	Bankstown
Long Jum						
5.33	1.8	Charlotte McGill	14	2nd	19/11/2016	ES MARKS
5.27	1.5	Charlotte McGill	15	6th	25/02/2017	SOPAC
5.25	0.9	Charlotte McGill	15	10th	26/02/2017	SOPAC
5.21	-0.2	Charlotte McGill	15	1st	11/02/2017	SOPAC
5.20	NWI	Charlotte McGill	15	2nd	4/02/2017	SOPAC
4.68	NWI	Rebecca Touma	14	11th	5/02/2017	SOPAC
wind assis		_				
5.51	2.2	Charlotte McGill	14	1st	13/10/2016	SOPAC

4th

8/10/2016

14

High Jump

5.32

2.4

Charlotte McGill

Campbelltown



1.60		Samantha Kiss	17	4th	4/02/2017	SOPAC
Triple Jum	ıp					
11.30	1.2	Charlotte McGill	15	9th	23/02/2017	SOPAC
11.03	0.0	Charlotte McGill	15	1st	11/03/2017	SOPAC

#### **Male Records**

		100 m	
Senior	David Dworjanyn	10.47	1989
U20	Peter Gandy	10.3 h	1979
U18	Peter Gandy	10.3 h	1979
U16	Peter Gandy	11.0 h	1977
		200 m	
Senior	Peter Gandy	20.66	1981
U20	David Dworjanyn	21.4 h	1987
U18	Stuart Miller, Brad Rees	21.5 h	1979, 1979
U16	Peter Singleton	22.6 h	1972
		400 m	
Senior	Darren Clark	44.38	1988
U20	Darren Clark	44.75	1984
U18	Steven Solomon	46.44	2010
U16	Peter Gandy	50.5 h	1977
		800 m	
Senior	Paul Gilbert	01:45.6	1984
U20	Joshua Johnson	01:50.8	2009
U18	Joshua Johnson	01:50.8	2009
U16	Joshua Johnson	01:58.6	2007
		1500 m	
Senior	Jeremy Roff	03:34.4	2009
U20	Jack Stapleton	03:44.0	2014
U18	Morgan McDonald	03:50.7	2013
U16	Joshua Johnson	04:02.3	2007
		mile	
Senior	Jeremy Roff	03:55.0	2009
U20	Jack Stapleton	04:01.3	2014
		3000 m	
Senior	Youcef Abdi	07:54.3	2003
U20	Jack Stapleton	08:08.9	2014
U18	Jack Stapleton	8.11.49	2012
U16	Joshua Johnson	8.41.00	2007
		5000 m	
Senior	Morgan McDonald	13.29.79	2016
U20	Morgan McDonald	14.07.11	2014
		10000 m	



Senior	Harry Summers	28:13.2	2012
U20	Greg Dunford	30:01.2	1976
		Half Marathon	
Senior	Jeffrey Hunt	62:44:00	2009
		Marathon	
Senior	Jeffrey Hunt	2:11:00	2010
		110m Hurdles	
Senior	Warren Parr	13.88	1976
U20	Ken Elphick	14.3h	1969
U18	S. McIntyre	14.53	1988
<b>U16</b> (100 m)	Ben Kirkby	13.43	1999
		400m Hurdles	
Senior	Gary Knoke	49.3 h	1972
U20	Glenn McLaughlin	51.69	1981
<b>U18</b> (84 cm)	Steven Solomon	53.7	2009
<b>U16</b> (200 m)	Clinton Sills	26.14	2005
		3000m Steeple	
Senior	Youcef Abdi	08:22.0	2006
<b>U20</b> (2000m, 91 cm)	Greg Dunford	05:38.6	1977
<b>U18</b> (2000m, 91 cm)	Nathan Derriman	06:09.7	2011
<b>U16</b> (2000m, 76 cm)	Nathan Derriman	06:18.2	2009
		Long Jump	
Senior	Murray Tolbert	7.91 m	1972
U20	Lachlan Little	7.59 m	2014
U18	Lachlan Little	7.08 m	2012
U16	Lachlan Little	6.67 m	2010
		Triple Jump	
Senior	Mick McGrath	16.56 m	1975
U20	Stuart Parr	14.54 m	1976
U18	Lachlan Little	14.06 m	2010
U16	Lachlan Little	14.06 m	2010
		High Jump	
Senior	Larry Sayers	2.15 m	1976
U20	Larry Sayers	2.15 m	1976
U18	Larry Sayers	2.05 m	1974
U16	C. Hardy	1.95 m	1989
		Pole Vault	
Senior	Frank Chapman	4.05 m	1981
U20	Frank Chapman	4.00 m	1974
<b>a</b> .		Shot Put	10.50
Senior	Warwick Selvey	17.35 m	1962
U20	Greg Farmer	14.70 m	1974
U18		16.00	1005
U16	R. Salem	16.98 m	1992
Comion		Discus	4070
Senior	Wayne Martin	65.06 m	1979
U20	Evan Jennis	51.50 m	2011



U18	Evan Jennis	53.18 m	2010
U16	Greg Farmer	49.04 m	1970
		Hammer	
Senior	Peter Farmer	75.90 m	1979
U20	Peter Farmer	65.96 m	1971
U18	Peter Farmer	55.16 m	1969
		Javelin	
Senior	A. Tzannes	60.36 m	1991
U20	A. Tzannes	60.36 m	1991
<b>U18</b> (700 g)	A. Tzannes	54.44 m	1990
<b>U16</b> (700 g)	Ben Kirkby	53.3	1999
		3000m Walk	
Senior	D. Cox	12:50.4	1975
		5000m Walk	
Senior	B. Richardson	22:58.0	1991
		10k Walk	
Senior	Ron Crawford	47:19.8	1957
		20k Walk	
Senior	Ron Crawford	1:34:08	1964
		50k Walk	
Senior	Ron Crawford	4:24:20	1964
		Decathlon	
Senior	Geoff Jones	7165 pts.	1984

#### **Female Records**

		100 m	
Senior	Michelle Dalrymple	11.94	2001
U20	Molly Blakey	12.05	2013
U18	Molly Blakey	12.05	2013
U16	Molly Blakey	12.13	2012
		200 m	
Senior	Michelle Dalrymple	24.02	2002
U20	Molly Blakey	24.12	2013
U18	Molly Blakey	24.12	2013
U16	Molly Blakey	24.45	2012
		400 m	
Senior	Kaylene Coster	52.94	1984
U20	Rebecca Irwin	53.83	2002
U18	Molly Blakey	53.88	2014
U16	Molly Blakey	54.94	2012
		800 m	
Senior	Kaylene Coster	02:00.59	1984
U20	Selma Kajan	02:05.19	2009
U18	Amy Harding-Delooze	02:06.84	2015
U16	Selma Kajan	02:09.75	2005
		1500 m	



Senior	Katelyn Simpson	04:11.82	2016
U20	Amy Harding-Delooze	04:16.18	2016
U18	Amy Harding-Delooze	04:18.02	2015
U16	Claire Doyle	04:27.52	2006
		mile	
Senior	Elizabeth Rose (Miller)	04:49.6	1989
U20			
		3000 m	
Senior	Emily Bricachek	09:06.4	2006
U20	Emily Bricachek	09:06.4	2006
U18	Emily Bricachek	09:06.4	2006
U16	Claire Doyle	09:48.3	2006
		5000 m	
Senior	Kate Spencer	15:28.47	2016
U20	Lauren McKillop	16:55.7	2009
		10000 m	
Senior	Rebecca Lowe	32:24.7	2009
U20			
		Half Marathon	
Senior	Victoria Mitchell	1:16:07	2015
		Marathon	
Senior	Janelle Burgmann	2:43:46	2002
		100m Hurdles	
Senior	Tara Holt	13.91	2010
U20	Bianca Debartolo, Tara Holt	14.24	2003, 2006
U18 (76 cm)	Tara Holt	13.56	2005
<b>U16</b> (90 m)	Tara Holt	12.78	2003
		400m Hurdles	
Senior	Lora Storey	57.44	2016
U20	E. Aisbett	62.26	1991
U18	E. Aisbett	62.26	1991
<b>U16</b> (200 m)	Tara Holt	29.74	2003
		2000m Steeple	
U20 (76 cm)	Alexis McKillop	06:53.1	2006
U18 (76 cm)	Alexis McKillop	06:53.1	2006
U16 (76 cm)	Ellen Kriedemann	07:33.8	2014
- ·		3000m Steeple	
Senior	Victoria Mitchell	09.36.52	2015
U20	Rebecca Lowe	10:48.2	2006
U18	Alexis McKillop	11:29.6	2006
		Long Jump	1000
Senior	Cathy Jeon	6.01 m	1988
U20	Cathy Jeon	6.01 m	1988
U18	Cathy Jeon	6.01 m	1988
U16	Bianca Debartolo	5.63 m	2000
		Triple Jump	



Senior	K. Wilson	11.97 m	1990
U20	K. Wilson	11.97 m	1990
U18	K. Wilson	11.97 m	1990
U16	Bianca Debartolo	11.62 m	2000
		High Jump	
Senior	J. Sweetnam	1.78 m	1978, 79, 80, 81
U20	L. Rutter	1.75 m	1983
U18	L. Rutter	1.75 m	1983
U16	Annabelle Parmegiani	1.69 m	2012
		Pole Vault	
Senior	Matilda Measday	3.15 m	2013
U20	Matilda Measday	3.15 m	2013
U18	Matilda Measday	3.15 m	2013
U16	Matilda Measday	2.80 m	2012
		Shot Put	
Senior	Bianca Debartolo	17.35 m	1962
U20	Bianca Debartolo	14.70 m	1974
U18	Bianca Debartolo		
U16	Rhiannon Rae	16.98 m	1992
		Discus	
Senior	Rhiannon Rae	42.39 m	1998
U20	Rhiannon Rae	42.39 m	1998
U18	Rhiannon Rae	42.39 m	1998
U16	Rhiannon Rae	42.39 m	1998
		Javelin	
Senior	Bianca Debartolo	38.59 m	2002
U20	Bianca Debartolo	38.59 m	2002
<b>U18</b> (700 g)	Bianca Debartolo	38.59 m	2002
<b>U16</b> (700 g)	Bianca Debartolo	38.47 m	2000
		3000m Walk	
Senior	Jane Saville	12:27.7	1993
U20	Jane Saville	12:27.7	1993
U18	Natalie Saville	12:36.2	1995
U16		<b>11</b>	
		5000m Walk	1007
Senior	Jane Saville	21:32.3	1997
U20	Natalie Saville	21:44.6	1996
U18	Natalie Saville	22:11.3	1995
U16		· • ]- XA7 - ]]-	
Conion	Jana Cavilla	<b>10k Walk</b>	1000
Senior	Jane Saville	41:15:00	1999
U20			
Soniar	Jana Cavilla	<b>20k Walk</b>	2004
Senior	Jane Saville	1:27:44	2004
U20		Hontothlow	
Senior	Cathy loop	Heptathlon	1007
Senior	Cathy Jeon	5258 pts.	1987



J20	Cathy Jeon	5258 pts.	1987
J18	Cathy Jeon	5258 pts.	1987
J16	Bianca Debartolo	4664 pts.	2000

## **Our Sponsors**



